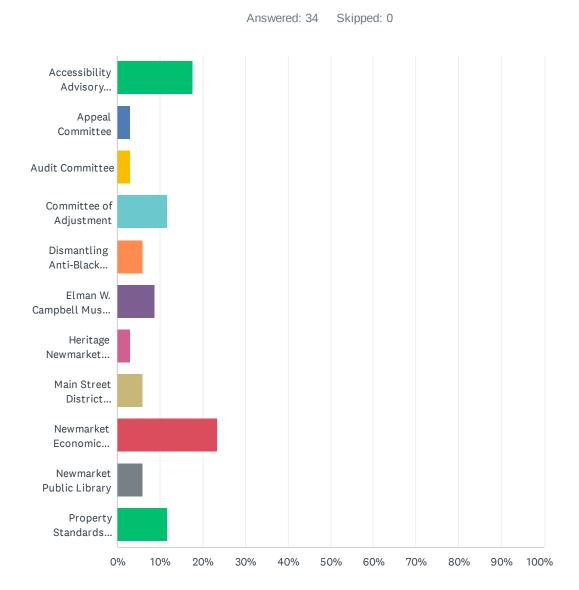
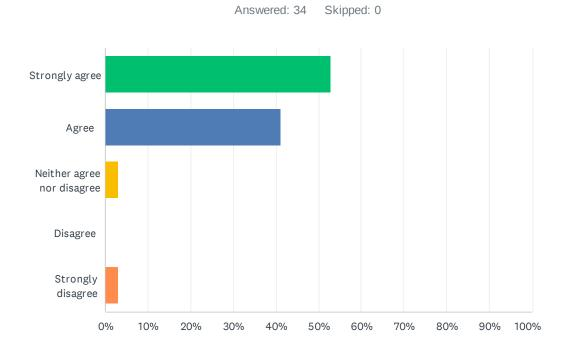
Q1 What Board, Committee, or Task Force ("Committee") do you currently serve on? (Select all that apply.)



2022 Town of Newmarket Board and Advisory Committee Member Survey

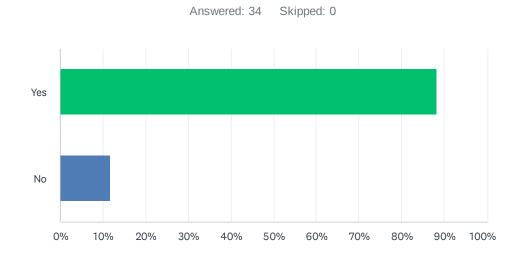
ANSWER CHOICES	RESPONSES	
Accessibility Advisory Committee (AAC)	17.65%	6
Appeal Committee	2.94%	1
Audit Committee	2.94%	1
Committee of Adjustment	11.76%	4
Dismantling Anti-Black Racism Task Force	5.88%	2
Elman W. Campbell Museum Board	8.82%	3
Heritage Newmarket Advisory Committee	2.94%	1
Main Street District Business Improvement Area (BIA)	5.88%	2
Newmarket Economic Development Advisory Committee (NEDAC)	23.53%	8
Newmarket Public Library	5.88%	2
Property Standards Committee	11.76%	4
Total Respondents: 34		

Q2 Please rate your level of agreement with the following statement: The mandate of my Committee is clear.



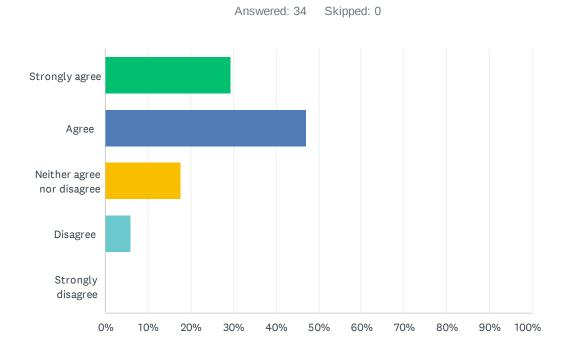
ANSWER CHOICES	RESPONSES	
Strongly agree	52.94%	18
Agree	41.18%	14
Neither agree nor disagree	2.94%	1
Disagree	0.00%	0
Strongly disagree	2.94%	1
TOTAL		34

Q3 Based on your experience to date, do you believe that the Committee is completing work in accordance with its mandate?



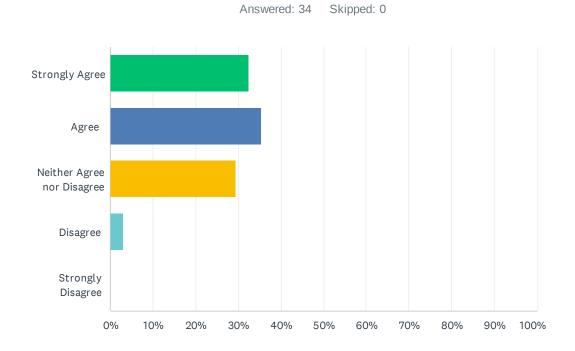
ANSWER CHOICES	RESPONSES	
Yes	88.24%	30
No	11.76%	4
TOTAL		34

Q4 Based on your experience, do you believe that the deliverables set out in the Terms of Reference helped the Committee accomplish its mandate?



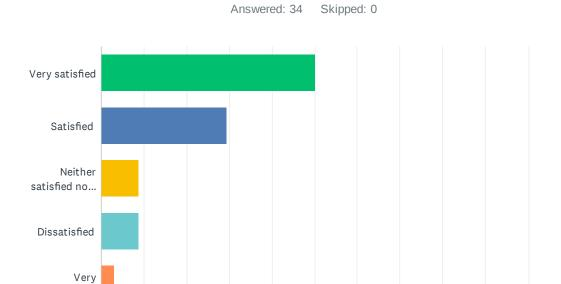
ANSWER CHOICES	RESPONSES	
Strongly agree	29.41%	10
Agree	47.06%	16
Neither agree nor disagree	17.65%	6
Disagree	5.88%	2
Strongly disagree	0.00%	0
TOTAL		34

Q5 Please rate your level of agreement with the following statement: The Committee considers Council's plans in determining its recommendations.



ANSWER CHOICES	RESPONSES	
Strongly Agree	32.35%	11
Agree	35.29%	12
Neither Agree nor Disagree	29.41%	10
Disagree	2.94%	1
Strongly Disagree	0.00%	0
TOTAL		34

Q6 How satisfied are you with your experience as a Committee Member?



dissatisfied

0%

10%

20%

30%

40%

50%

60%

70%

80%

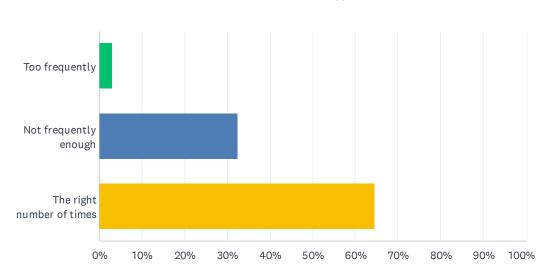
90%

100%

ANSWER CHOICES	RESPONSES	
Very satisfied	50.00%	17
Satisfied	29.41%	10
Neither satisfied nor dissatisfied	8.82%	3
Dissatisfied	8.82%	3
Very dissatisfied	2.94%	1
TOTAL		34

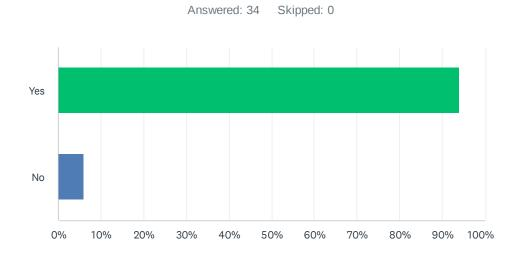
Q7 Do you feel the Committee meets:





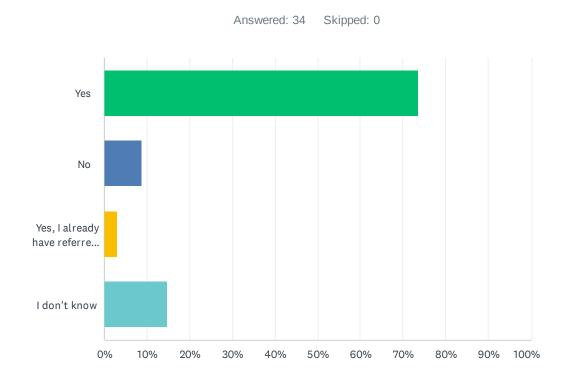
ANSWER CHOICES	RESPONSES	
Too frequently	2.94%	1
Not frequently enough	32.35%	11
The right number of times	64.71%	22
TOTAL		34

Q8 Do you believe the Committee is being adequately supported by staff?



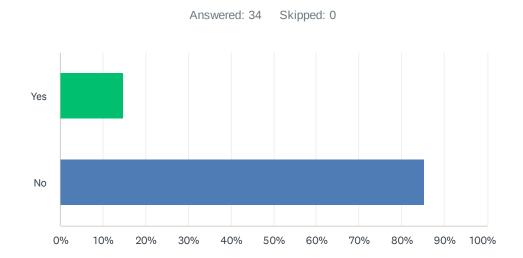
ANSWER CHOICES	RESPONSES	
Yes	94.12%	32
No	5.88%	2
TOTAL		34

Q9 Would you refer another person to serve as a Member on one of Newmarket's Committees?



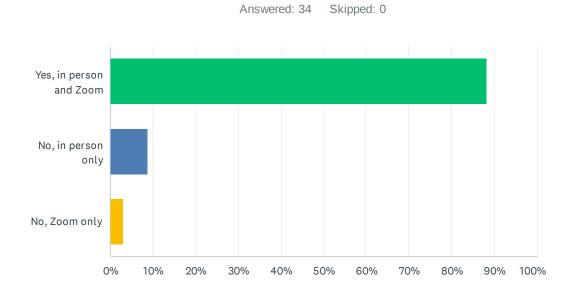
ANSWER CHOICES	RESPONSES	
Yes	73.53%	25
No	8.82%	3
Yes, I already have referred another person	2.94%	1
I don't know	14.71%	5
TOTAL		34

Q10 Do you feel additional training would have better prepared you in your role as a Committee Member?



ANSWER CHOICES	RESPONSES	
Yes	14.71%	5
No	85.29%	29
TOTAL		34

Q11 Would you recommend that the Town continue to offer members the opportunity to attend meetings in person or via Zoom?



ANSWER CHOICES	RESPONSES	
Yes, in person and Zoom	88.24%	30
No, in person only	8.82%	3
No, Zoom only	2.94%	1
TOTAL		34

Q12 If you could provide one recommendation to improve the experience for the next term of advisory committee members, what would you suggest?

Answered: 20 Skipped: 14

Response themes included: no suggestions, more opportunities to collaborate, revisiting the committee's strategic plan, and increasing meeting frequency. Meeting frequency is understandable given some Committees did not meet very often.